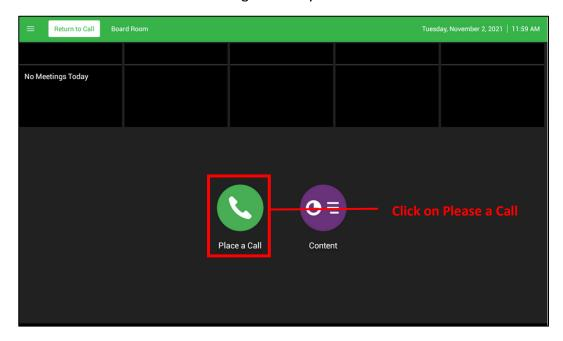
## How to Join Meeting from Polycom Device (Boardroom Meeting Room)

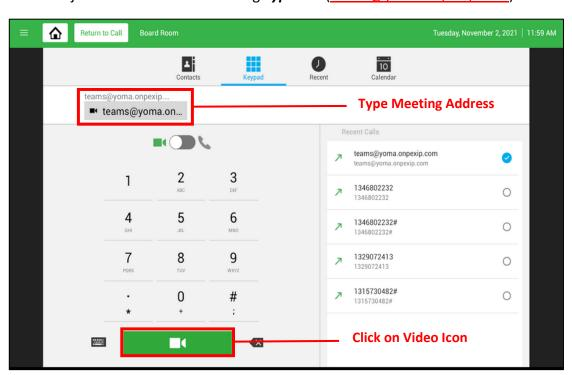
Please follow step by step as below pictures.

Click on Phone icon to connect meeting from Polycom Device.



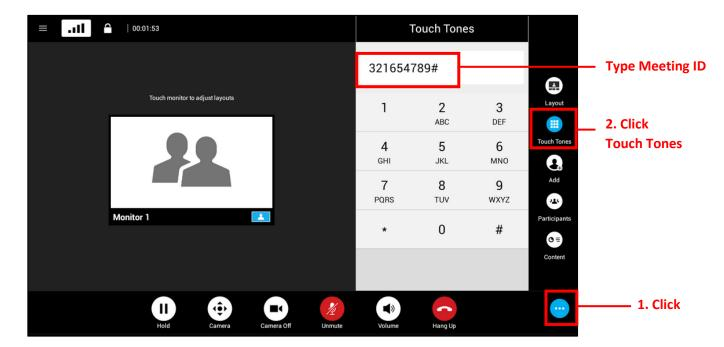
## 1. How to Join Microsoft Team Meeting from Polycom Device

1.1 To join Microsoft Team Meeting *Type* ---> (<u>teams@yoma.onpexip.com</u>) and *Press* 

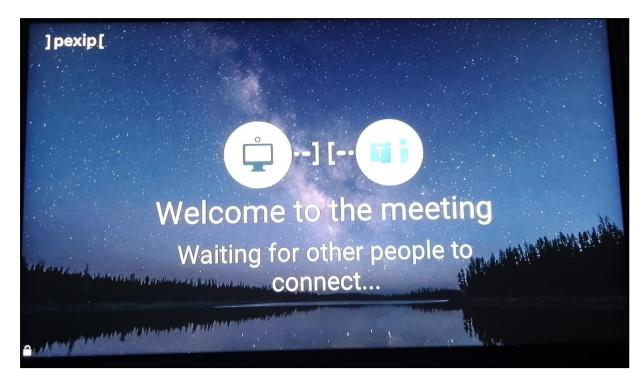


**4** 

1.2 After calling to meeting address need to type Meeting ID or Password to join meeting. (Please find **meeting ID** and **password** in meeting invitation mail)

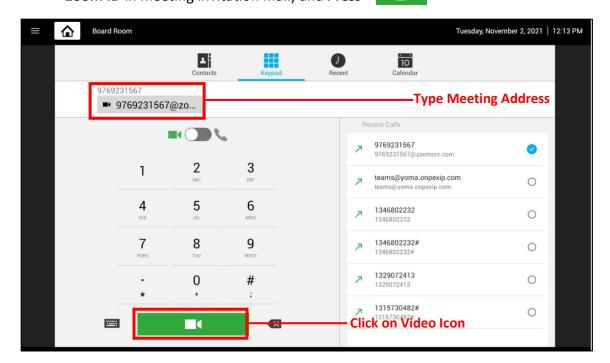


1.3 After finished above step meeting is successfully join and waiting other people.

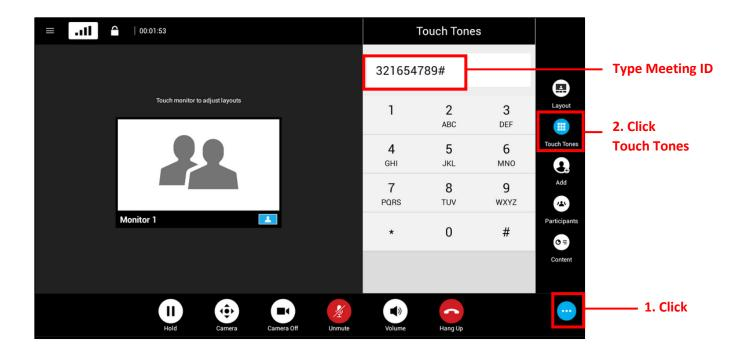


## 2. How to Join Zoom Meeting from Polycom Device

2.1 To join Zoom Meeting *Type* Zoom ID ---> <u>9769231567@zoomcrc.com</u> (Please find **Zoom ID** in meeting invitation mail) and *Press* 



2.2 After calling to meeting address need to type Meeting ID or Password to join meeting. (Please find **Zoom ID**, **meeting ID** and **password** in meeting invitation mail)



## 3. How to Share Screen from Laptop on Polycom Video Conference Device

3.1 Please connect HDMI cable as below picture If you want to share screen in meeting.

